

First and Last Names



EXTENSION

Introduction Page	I
Records for this book are from October to September	
Name:	
Address:	
Name of 4-H Club:	
Name of School Attended:	
Grade: Number of years in 4-H Cloverbuds:	
My Signature:	





Tape a photo or draw a picture of yourself in the box below.



The 4-H Emblem

The 4-H emblem is a four-leaf clover with an "H" on each leaf. The letters in the emblem stand for **Head, Heart, Hands, and Health**—the foundation of all 4-H programs.

The 4-H Colors

The 4-H colors are green and white. Green is nature's most common color,


and white symbolizes purity and high ideals.

The 4-H Motto

"To Make the Best Better"

This motto encourages everyone involved in 4-H to do the best job they can.





The American Flag Pledge

(When reciting the pledge, stand at attention, facing the flag, and place your right hand over your heart.) "I pledge allegiance to the flag of the United States of America, and to the republic for which it stands, one nation under God, indivisible, with liberty and justice for all."

The 4-H Pledge

I Pledge my HEAD to Clearer Thinking (right hand points to forehead) My HEART to Greater Loyalty (place right hand over heart) My HANDS to Larger Service (arms slightly bent with palms up) And My HEALTH to Better Living (arms at sides)

For My Club, My Community, My Country, and My World.



A 4-H Club is a group in my area that meets to learn about 4-H, works together, and has fun.

My Club is:	
My Club meets at:	
My Club leaders are:	

Fun things I did with my Club:

 Date:
 Date:

Draw a picture or write a story about a club activity you liked best.





Fun things I did with my county:

 Date:
 Date:
 Date:
 Date:
 Date:
 Date:

Draw a picture or write a story about a county activity you liked best.



Draw a picture or insert a photo of the exhibits you had at State Fair.






My_____to Larger Service,


and My_____to Better Living,

for My Club, My Community, My Country, and My World.

Color the clover using the correct colors.



Youth Reflection



Head (Learned): Describe what you learned in today's activity.

Heart (Felt): Describe how you felt while doing today's activity.

Hands (Practiced and Improved): Describe something you got better at doing in today's activity.

Health (Helped Others): Describe how you helped others in today's activity.

My 4-H Cloverbud Story


Tell what you liked about being in 4-H. What was your favorite part? What did you

do? What did you learn? What would you like to do next year?

STEAM STEAM N 80 III

Supporting Material

Add clippings and pictures of different 4-H activities you participated in.



Parent's Comments

Tell us what you enjoyed about your child being in the Cloverbud project. What

learning did you see in your child? How can we make this experience better?

Parent/Guardian Signature: Extension Agent Signature:





Publication 3926 (08-23)

By Mariah S. Morgan, PhD, Associate Extension Professor, and Michelle Petrowski, student, Center for 4-H Youth Development.

Copyright 2023 by Mississippi State University. All rights reserved. This publication may be copied and distributed without alteration for nonprofit educational purposes provided that credit is given to the Mississippi State University Extension Service.

Produced by Agricultural Communications.

Mississippi State University is an equal opportunity institution. Discrimination in university employment, programs, or activities based on race, color, ethnicity, sex, pregnancy, religion, national origin, disability, age, sexual orientation, gender identity, genetic information, status as a U.S. veteran, or any other status protected by applicable law is prohibited.

Extension Service of Mississippi State University, cooperating with U.S. Department of Agriculture. Published in furtherance of Acts of Congress, May 8 and June 30, 1914. STEVE MARTIN, Interim Director